

# GHANA STATISTICAL SERVICE MONTHLY PRESS RELEASES



# SERVICE PRODUCER PRICE INDEX (S-PPI) SEPTEMBER 2024

www.statsghana.gov.gh

October 16, 2024

## Service Producer Price Inflation Rate in September 2024 is 12.3% The Service Producer Price Index (S-PPI)

The Service Producer Price Index (S-PPI) measures the average change over time in the prices received by domestic producers within the service sub-sectors to produce their goods and services. The S-PPI for Ghana reports price indices with an index reference period of March 2020 – February 2021 = 100. This release shows the annual (year-on-year) and monthly (month-on-month) producer inflation rates for services in three major sub-sectors (i.e. Transport and Storage; Food and Accommodation; and Information and Communication).

The S-PPI figure for September 2024 is provisional and is subject to revision when additional data becomes available. All other indicators are final.

### September 2024 S-PPI

The Service Producer Price Inflation rate for September 2024 is 12.3 percent. This rate indicates that between September 2023 and September 2024 (year-on-year), the S-PPI increased by 12.3 percent. This rate represents a 1.7 percentage points decrease in Service Producer Price inflation relative to the rate recorded in August 2024 (14.0%). The month-on-month change in the S-PPI between August 2024 and September 2024 is 0.5 percent. (Table 1).

Table 1: PPI for August 2024 & September 2024

	Index level	Change rate (%)	
Month	2020- 2021=100	Monthly	Yearly
Aug. 2024	142.2	1.3	14.0
Sept. 2024	p142.9	p0.5	p12.3
p = Provisional			

The Service producer price inflation in the Transport and Storage sub-sector increased by 1.9 percentage points from 29.0 percent in August 2024 to 30.9 percent in September 2024. The Accommodation and Food Services sub-sector rate increased by 0.2 percentage points from 30.9 percent in August 2024 to 31.1 percent in September 2024. The Information and Communication sub-sector recorded an inflation rate of 8.1 percent for September 2024 (Table 2).

Table 2: S-PPI and Inflation by Sector, Sept. 2024 (March 2020- February 2021= 100)

Sector	Index level	Change rate (%)	
SCLOI	2020-2021=100	Monthly	Yearly
Transportation and storage	244.8	2.3	30.9
Accommodation and food service	234.7	1.3	31.1
Information and communication	125.2	0.0	8.1
ALL SERVICES	142.9	0.5	12.3

NB: The data in this table are provisional.

### **Transport and Storage sector.**

Producer inflation in the land transport sub-sector recorded an inflation rate of 7.6 percent in September 2024. Inflation in the air transport sub-sector decreased by 0.3 percentage points from -0.5

percent in September 2024. The postal and courier activities recorded an inflation (0.4%) in September 2024 (Fig.1).

#### **Accommodation and Food Sector**

The producer inflation in accommodation activities recorded an inflation rate of 32.5 percent in September 2024. Food and beverage service activities recorded a rate of 23.3 percent in September 2024 compared to 29.9 percent in August 2024 (Fig. 2).

#### **Information and Communication Sector**

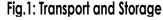
Programming and broadcasting activities (17.3%) had the highest inflation in September 2024, followed by Publishing activities recorded at the rate of (11.3%). Information service activities recorded no inflation (0.0%) in the month of September 2024 (Fig. 3).

#### **Highlights**

The year-on-year service producer price inflation was 12.3 percent in September 2024; the monthly change rate was 0.5 percent.

The Accommodation and food service sub-sector recorded the highest year-on-year producer price inflation rate of 31.1 percent, followed by the Transport and Storage sub-sector with 30.9 percent. The Information and Communication sub-sector recorded the lowest year-on-year producer inflation rate of 8.1 percent.

The Transport and Storage sub-sector recorded the highest month-on-month inflation rate of 2.3 percent, followed by the Accommodation and Food Service sub-sector with 1.3 percent. Information and Communication sub-sectors recorded no change in inflation (0.0%) in September 2024.



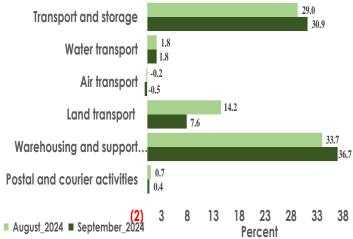


Fig.2: Accommodation and Food SPPI (%)

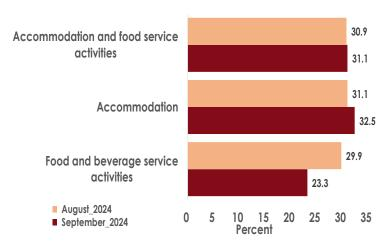
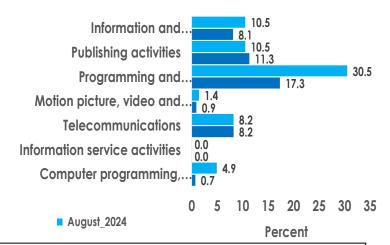


Fig.3: Information and Communication (%)



Copies of the Newsletter may be obtained from the information desk of Ghana Statistical Service or the GSS website at statsghana.gov.gh.

For details of the PPI and for further explanation, please contact the Business & Industrial Statistics Section of the GSS or call 0302-682640. You may also contact us at the following address: Ghana Statistical Service, P. O. Box GP1098, Accra, Ghana.